# Canon imageCLASS L B P 6 6 8 0 x

# **Quick Setup Guide**

SPA Guía de instalación rápida KOR 간편 설치 안내서

# Read this guide first.

Please read this guide before operating this product.

After you finish reading this guide, store it in a safe place for future reference.

### SPA Lea esta guía primero.

Por favor, lea esta guía antes de usar este producto. Después de leer esta guía, guárdela en un lugar seguro para posteriores consultas.

#### KOR 먼저 본 설명서를 읽어 주십시오.

본 제품을 사용하기 전에 설명서를 읽어 주십시오. 본 설명서를 다 읽은 후 나중에 참고할 수 있도록 안전한 곳에 보관하십시오.

Read the "Important Safety Instructions" section on the back side of this Setup Guide carefully to install the printer safely.

SPA Para instalar la impresora de modo seguro, lea atentamente la sección "Instrucciones de seguridad importantes" en el reverso de esta Guía de

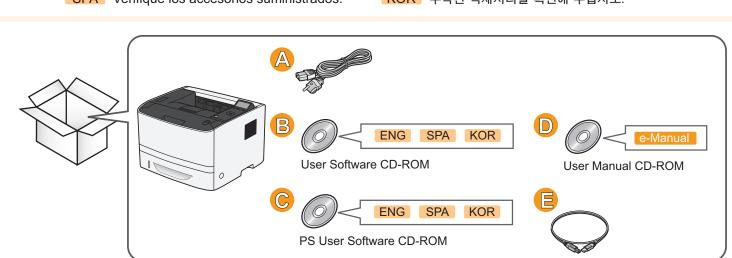
configuración.

KOR 프린터를 안전하게 설치하기 위해서 본 설치 설명서 뒷면의 "주요 안전 지침"을 잘 읽어 주시기 바랍니다.

# Confirm the supplied accessories.

SPA Verifique los accesorios suministrados.

KOR 부속된 액세서리를 확인해 주십시오.



## Remove all the tape.

SPA Retire la totalidad de la cinta. KOR 모든 테이프를 제거합니다.

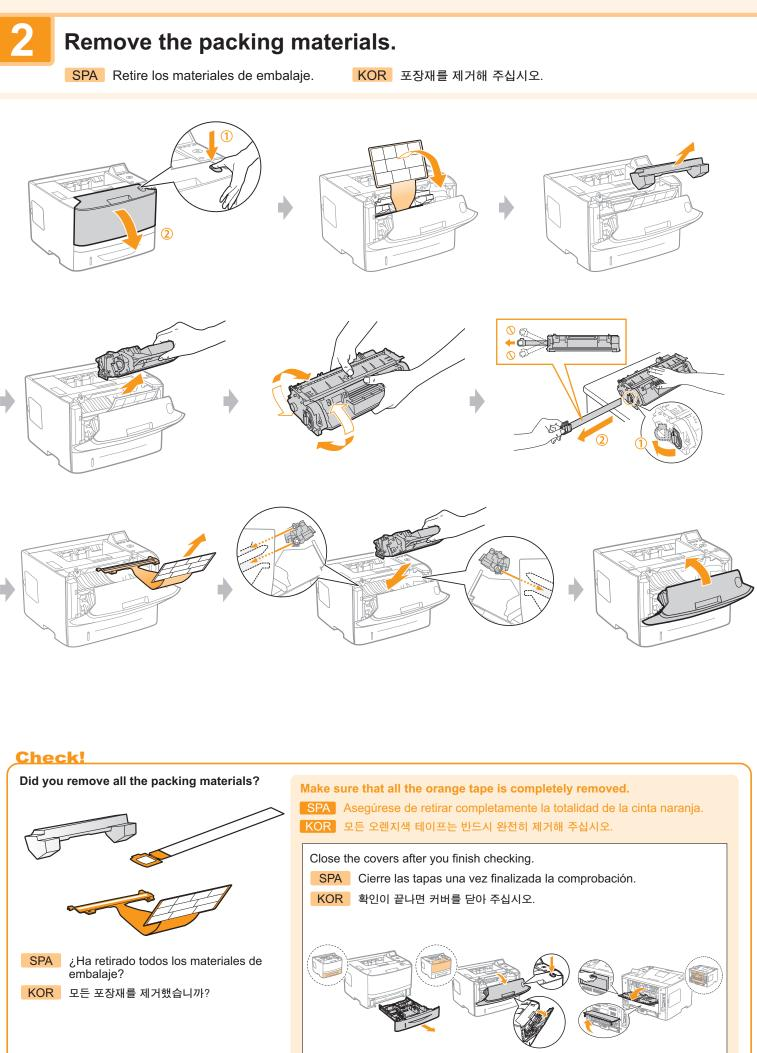
Remove all the orange tape attached to the printer when performing the following

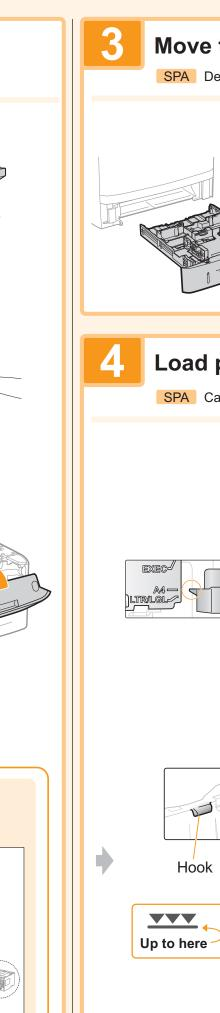
The packing materials may be changed in form or placement, or may be added or removed without notice.

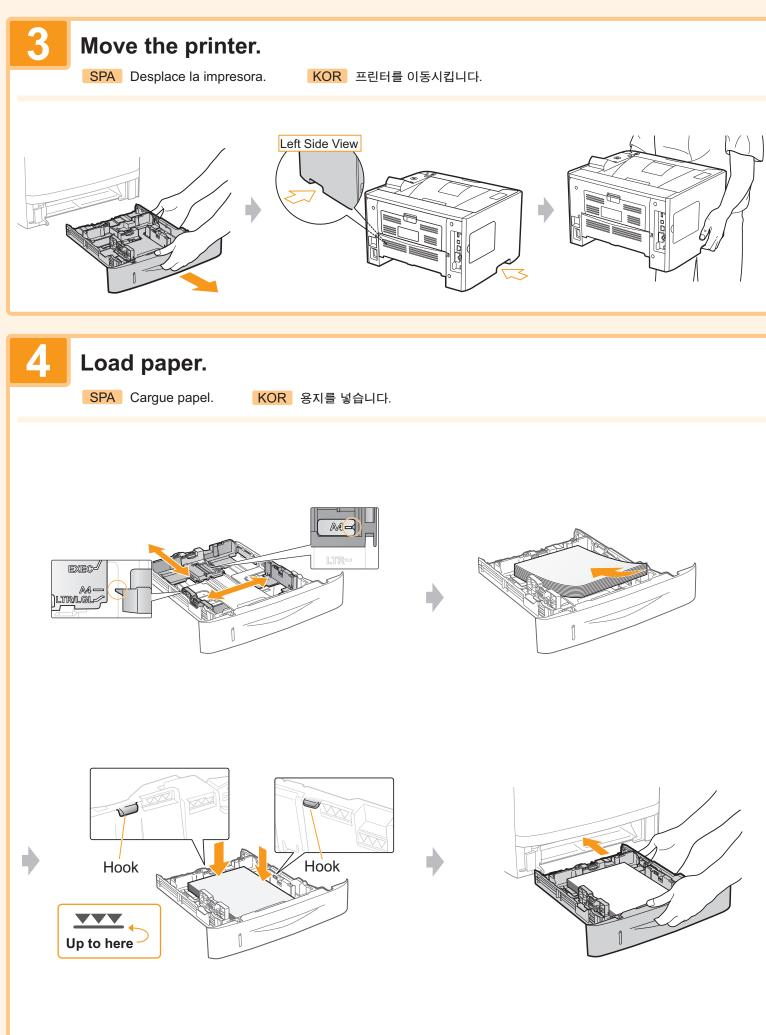
SPA Retire la totalidad de la cinta naranja acoplada a la impresora cuando lleve a cabo Los materiales de embalaje pueden diferir en su forma o posición y pueden

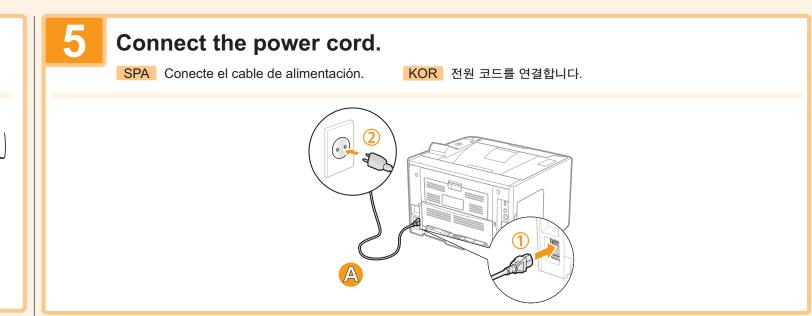
añadirse o eliminarse sin previo aviso. KOR 다음 절차를 실행할 때에는 프린터에 부착된 모든 오렌지색 테이프를 제거해 주십시오.

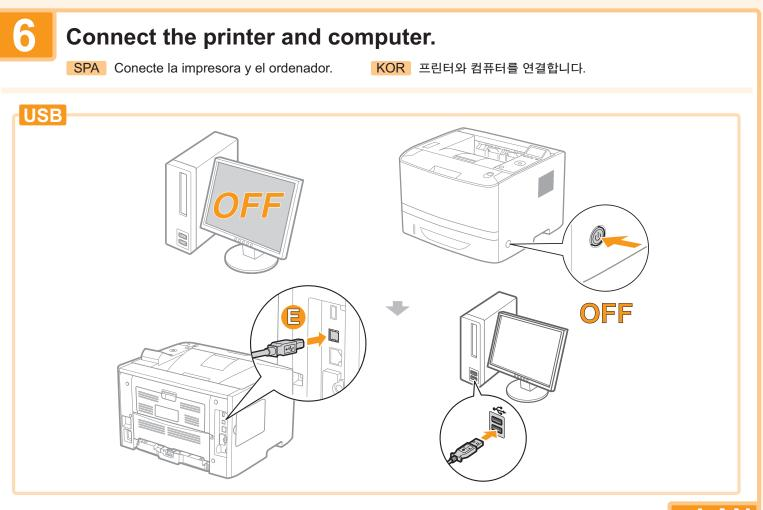
포장재는 형태가 변경되거나 교체되거나, 또는 사전 공지없이 추가 또는 제거될 수 있습니다.





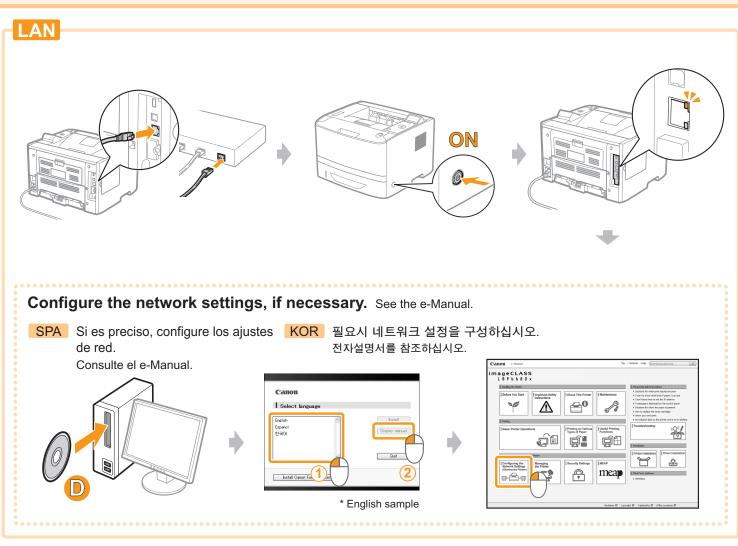








RT5-0784 (000) © CANON INC. 2011





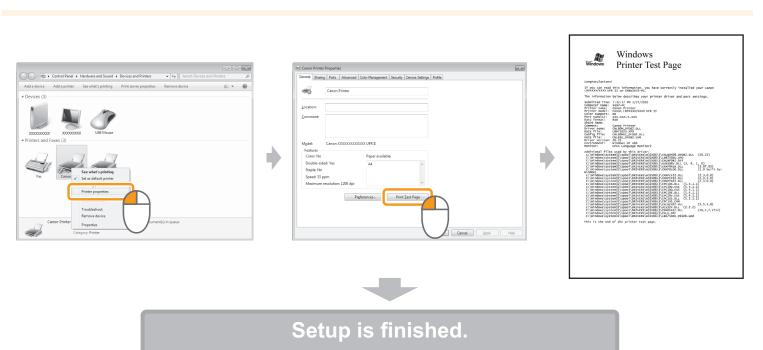
? If you have any questions about

operations, see the "Printer Driver



Check the printing operation.

SPA Compruebe el funcionamiento de la impresión. KOR 인쇄 작동 확인하기.



For more about using the printer, see the e-Manual.

de la impresora, consulte el e-Manual.

SPA

참조해 주십시오.

). KOR 설치가 완료되었습니다.

SPA Para obtener más información sobre el uso KOR 프린터 사용에 대한 더 자세한 사항은 전자설명서를

# **▲** Important Safety Instructions

This manual describes only warnings and cautions for the installation and the power supply. Be sure to read "Important Safety Instructions" described in the e-Manual (HTML manual) included in the supplied User Manual CD-ROM also.

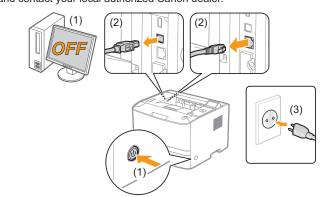


## **WARNING**

- Do not install the printer in a location near alcohol, paint thinner, or other flammable substances. If flammable substances come into contact with electrical parts inside the printer, this may result in a fire or electrical
- Do not place the following items on the printer.
- Necklaces and other metal objects
- Cups, vases, flowerpots, and other containers filled with water or

If these items come into contact with a high-voltage area inside the printer, this may result in a fire or electrical shock.

If these items are dropped or spilled inside the printer, immediately turn OFF the power switch (1) and disconnect the interface cables if they are connected (2). Then, unplug the power plug from the AC power outlet (3) and contact your local authorized Canon dealer.



When installing or removing the optional accessories, be sure to turn the printer OFF, unplug the power plug, and then disconnect all the interface cables and power cord from the printer. Otherwise, the power cord or interface cables may be damaged, resulting in a fire or electrical shock.

### **A** CAUTION

- Do not install the printer in unstable locations, such as on unsteady platforms or inclined floors, or in locations subject to excessive
- vibrations, as this may cause the printer to fall or tip over, resulting in
- The ventilation slots are provided for proper ventilation of working parts inside the printer. Never place the printer on a soft surface, such as a bed, sofa, or rug. Blocking the slots can cause the printer to overheat, resulting in a fire.
- Do not install the printer in the following locations, as this may result in a
- fire or electrical shock - A damp or dusty location
- A location exposed to smoke and steam, such as near a cookery or humidifier
- A location exposed to rain or snow
- A location near a water faucet or water
- A location exposed to direct sunlight - A location subject to high temperatures
- A location near open flames
- When installing the printer, gently lower the printer to the installation site so as not to catch your hands between the printer and the floor or between the printer and other equipment, as this may result in personal
- When connecting the interface cable, connect it properly by following the instructions in the e-Manual. If not connected properly, this may result in
- malfunction or electrical shock. Be careful when handling the main board or the ROM. Touching the main board or the sharp parts such as the edges of the ROM may result in
- When moving the printer, follow the instructions in the e-Manual to hold it
- correctly. Failure to do so may cause you to drop the printer, resulting in personal injury.

#### Indicates a warning concerning operations that may lead to **A WARNING** death or injury to persons if not performed correctly. To use the machine safely, always pay attention to these warnings.



Indicates a caution concerning operations that may lead to injury to persons if not performed correctly. To use the machine safely, always pay attention to these cautions.

#### Power Supply

## **WARNING**

- Do not damage or modify the power cord. Also, do not place heavy objects on the power cord or pull on or excessively bend it, as this can cause electrical damage, resulting in fire or electrical shock.
- Keep the power cord away from all heat sources. Failure to do so can cause the power cord insulation to melt, resulting in a fire or electrical
- The power cord should not be taut, as this may lead to a loose connection and cause overheating, which could result in a fire.
- The power cord may become damaged if it is stepped on, fixed with staples, or if heavy objects are placed on it. Continued use of a damaged power cord can lead to an accident, such as a fire or electrical
- Do not plug or unplug the power plug with wet hands, as this can result
- Do not plug the power cord into a multi-plug power strip, as this can result in a fire or electrical shock.
- Do not bundle up or tie up the power cord in a knot, as this can result in a fire or electrical shock.
- Insert the power plug completely in the AC power outlet. Failure to do so can result in a fire or electrical shock.
- If excessive stress is applied to the connection part of the power cord, it may damage the power cord or the wires inside the machine may disconnect. This could result in a fire. Avoid the following situations:
- Connecting and disconnecting the power cord frequently.
- Tripping over the power cord.
- The power cord is bent near the connection part, and continuous stress is being applied to the power outlet or the connection part.
- Applying a shock to the power connector. Do not use power cords other than the one provided, as this can result in
- As a general rule, do not use extension cords. Using an extension cord may result in a fire or electrical shock.

- Do not use a power supply voltage other than that listed herein, as this may result in a fire or electrical shock.
- Always grasp the power plug when unplugging the power plug. Do not pull on the power cord, as this may expose the core wire of the power cord or damage the cord insulation, causing electricity to leak, resulting in a fire or electrical shock.
- Leave sufficient space around the power plug so that it can be unplugged easily. If objects are placed around the power plug, you may be unable to unplug it in an emergency.

### **WARNING**

To avoid the risk of personal injury or damage to the printer, and for legal information, make sure to read the "Legal Notices" and "Important Safety Instructions" in the e-Manual included on the accompanying User Manual CD-ROM carefully before using the printer.



User Manual CD-ROM

#### Español

#### **A** ADVERTENCIA

Para evitar el riesgo de sufrir lesiones personales o de causar daños a la impresora (y para información legal), asegúrese de leer atentamente los "Avisos legales" y las "Instrucciones de seguridad importantes" del e-Manual incluido en el disco User



User Manual CD-ROM

## 한국어

## ▲ 경고

인적 부상 또는 프린터의 손상을 피하기 위해서, 그리고 법적 정보에 관해서는 프린터 사용 전에 부속된 User Manual CD-ROM에 포함된 전자설명서의 "법적 고지 사항" 및 "주요 안전 지침"을 잘 읽어 주십시오.



User Manual CD-ROM

Manual CD-ROM suministrado antes de utilizar la impresora.

